










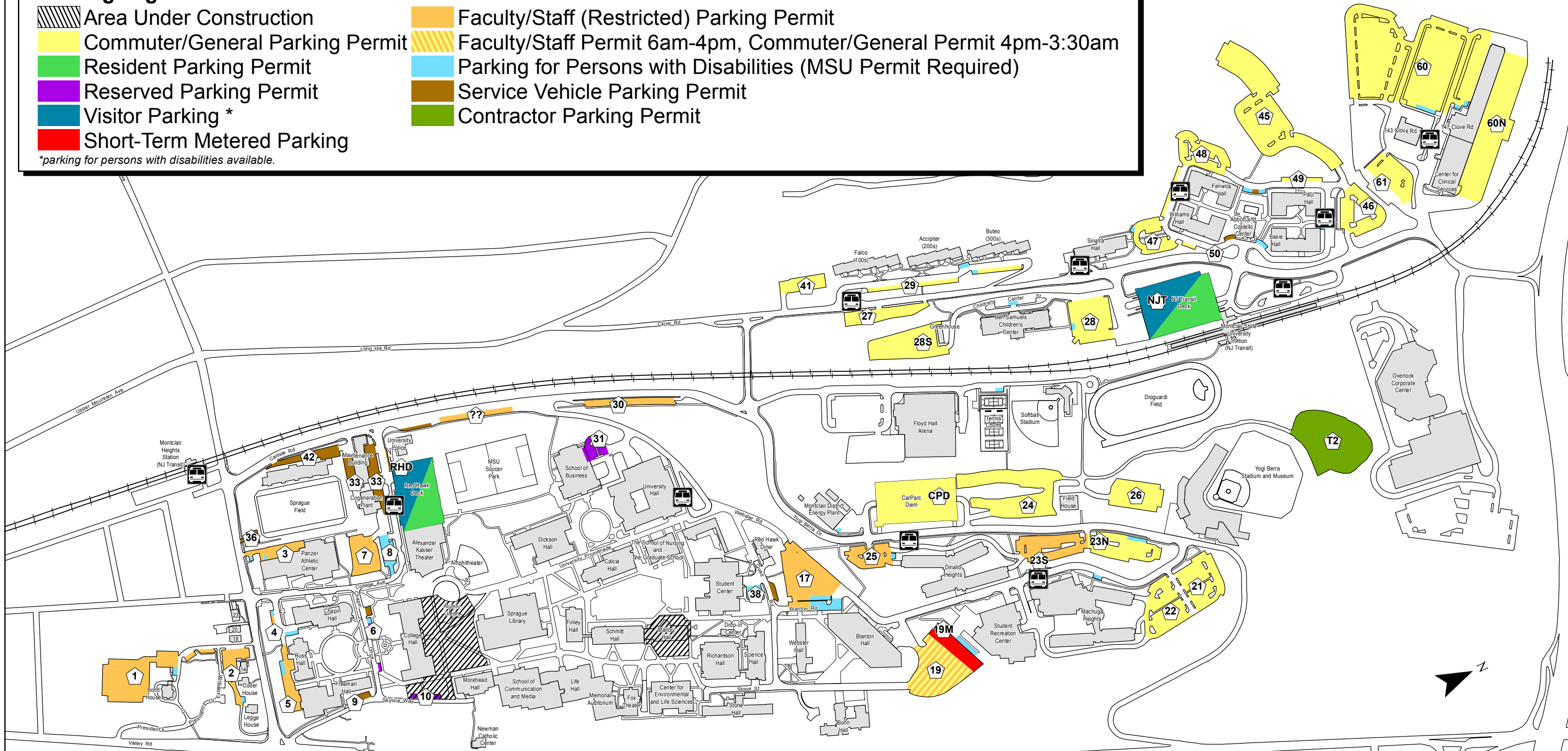


Parking Legend

-  Area Under Construction
-  Commuter/General Parking Permit
-  Resident Parking Permit
-  Reserved Parking Permit
-  Visitor Parking *
-  Short-Term Metered Parking
-  Faculty/Staff (Restricted) Parking Permit
-  Faculty/Staff Permit 6am-4pm, Commuter/General Permit 4pm-3:30am
-  Parking for Persons with Disabilities (MSU Permit Required)
-  Service Vehicle Parking Permit
-  Contractor Parking Permit

*parking for persons with disabilities available.



Subject to change. Please see <http://www.montclair.edu/map/> for up-to-date maps.

